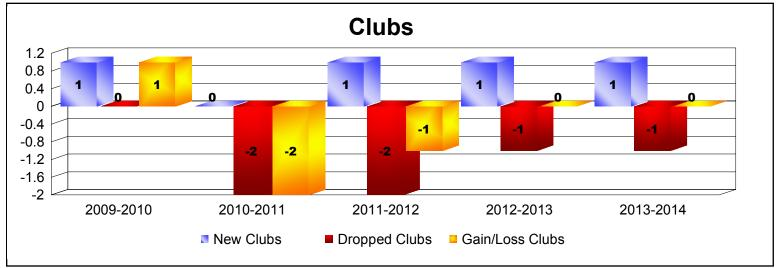
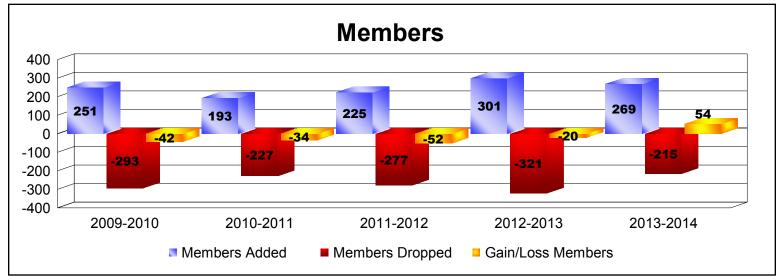
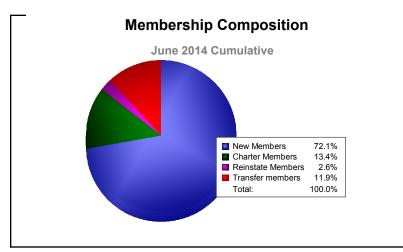
District 21 B

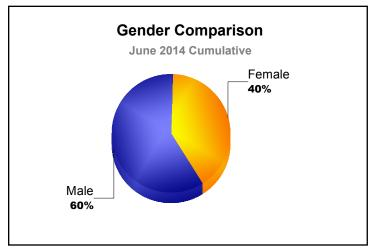
As of June 2014 Cumulative

Year	New Clubs	Dropped Clubs	Gain/ Loss Clubs	New Members	Charter Members	Reinstate Members	Transfer Members	Total Member Added	Total Members Dropped	Gain/ Loss Members
2009-2010	1	0	1	173	47	14	17	251	-293	-42
2010-2011	0	-2	-2	164	0	10	19	193	-227	-34
2011-2012	1	-2	-1	142	43	7	33	225	-277	-52
2012-2013	1	-1	0	196	46	18	41	301	-321	-20
2013-2014	1	-1	0	194	36	7	32	269	-215	54
Average	1	-1	0	174	34	11	28	248	-267	-19









MBR0065 Page 1 of 1 9/2/2014 12:28:44PM